

CUZ & UBA Instant Bills Online Payment Manual

How it works

1.1 Click on UBA Bank - Instant Bills. Choose the payment option (USD for International Students and ZMW for local students).



1.2 Click on the Website Payment Link to make online payments

A window will pop up prompting you to Login or Register (See Image below). Click OK and Register if you are a First time user.

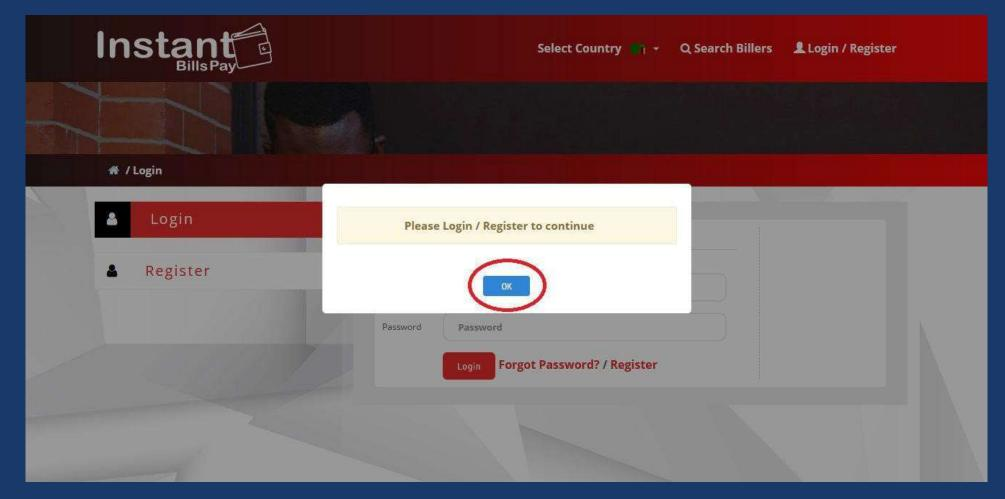


Figure 1 Click **OK** to Register if you are first time user

2. complete all fields, and click Register (SEE below screenshot)

Register	Register		
Login			
	Surname:	First Name:	
	Ngandu	Kelly	N.
	Email:	Mobile Phone No:	
	kellyngandu@gmail.com	0960000000	
	Password:	Retype Password:	
	How did you hear about Us:	Subscribe for our Newsletters	
	Other	I agree with the Privacy Policy and Terms and Conditions on this site	
	246446		
	246446		
	Register		

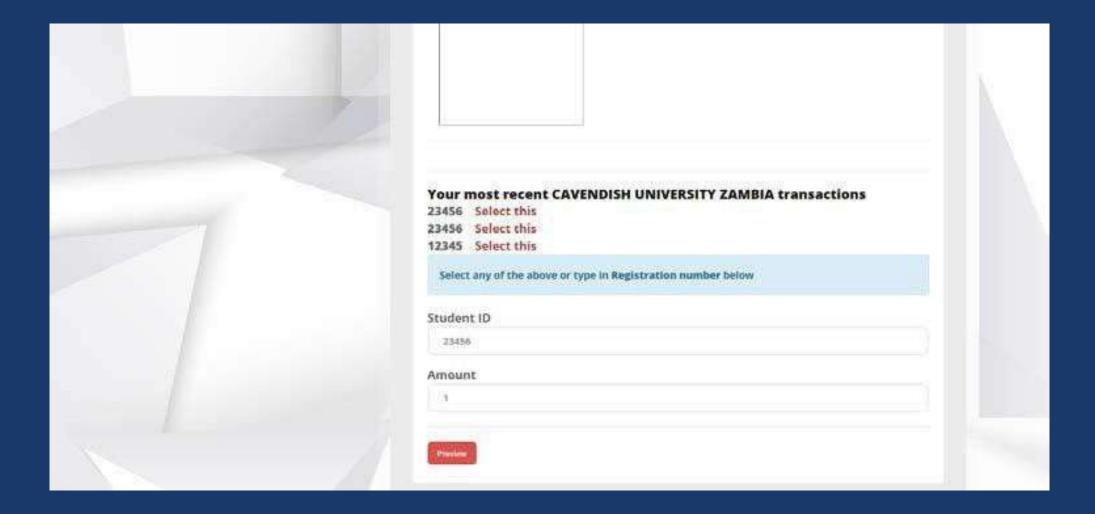
Figure 2 Click on **Register**

3.Put your Username and Password and Login


Instant E	Select Country 📑 + Q Search Billers 💄 Login / Register
A / Login	
Login	
& Register	Email kellyngandu@gmail.com
	Password
	Login Orgot Password? / Register

Figure 3 Click on Login Button

4.Enter your Student ID and amount you, then Click Preview Button



5.Select a payment Option and Click Pay Now



6.Enter your Card details and Click Pay

			CAVENDISH UNIVERSITY ZAMBI Pay ZMW4.00			
Select payment option						
a		Â				
Card	USSID	Pay With UBA	QR Code	Mubile Money		
⊘ Enter your Card	details					
	Card Num 4242 42	^{Беі} 242 4242 4242				
Expiry Date 02/23		CVV				
		Pay ZMW4.00)			